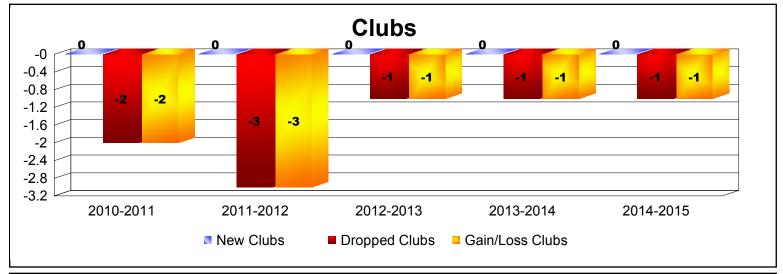
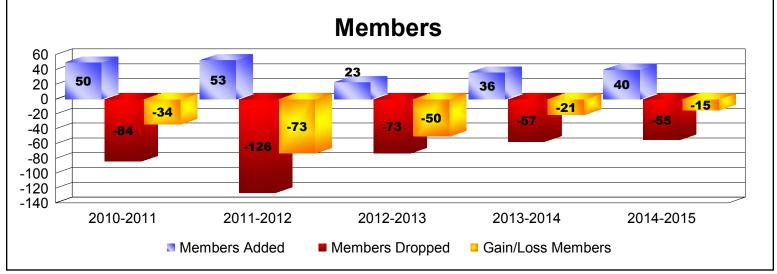
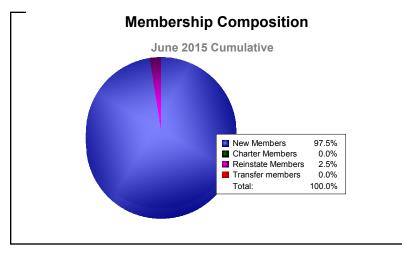
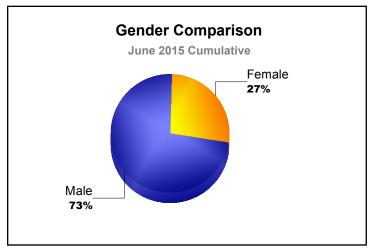
District 101 N As of June 2015 Cumulative

Year	New Clubs	Dropped Clubs	Gain/ Loss Clubs	New Members	Charter Members	Reinstate Members	Transfer Members	Total Member Added	Total Members Dropped	Gain/ Loss Members
2010-2011	0	-2	-2	49	0	0	1	50	-84	-34
2011-2012	0	-3	-3	51	0	0	2	53	-126	-73
2012-2013	0	-1	-1	22	0	0	1	23	-73	-50
2013-2014	0	-1	-1	35	0	1	0	36	-57	-21
2014-2015	0	-1	-1	39	0	1	0	40	-55	-15
Average	0	-2	-2	39	0	0	1	40	-79	-39









MBR0065 Page 1 of 1 7/23/2015 9:12:47AM